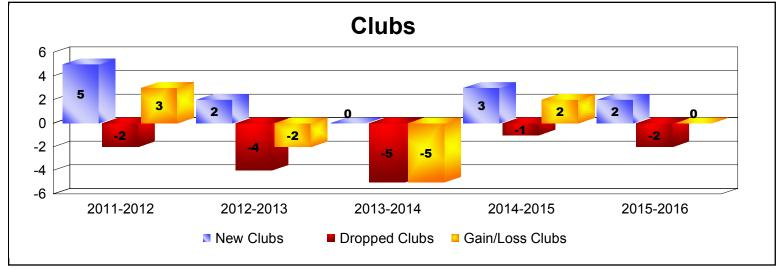
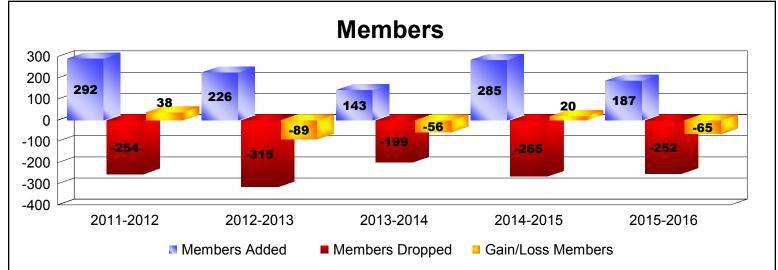
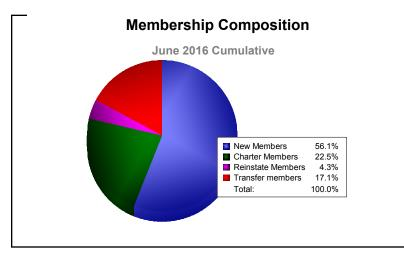
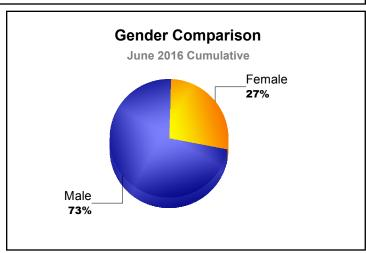
District 103CC As of June 2016 Cumulative

Year	New Clubs	Dropped Clubs	Gain/ Loss Clubs	New Members	Charter Members	Reinstate Members	Transfer Members	Total Member Added	Total Members Dropped	Gain/ Loss Members
2011-2012	5	-2	3	108	133	7	44	292	-254	38
2012-2013	2	-4	-2	107	53	25	41	226	-315	-89
2013-2014	0	-5	-5	110	0	7	26	143	-199	-56
2014-2015	3	-1	2	154	77	10	44	285	-265	20
2015-2016	2	-2	0	105	42	8	32	187	-252	-65
Average	2	-3	0	117	61	11	37	227	-257	-30









MBR0065 Page 1 of 1 9/15/2016 10:42:18AM